

# DECODING DUOS

#### **STRUCTURED LITERACY ROUTINES**



**BY THE CRAFTING MINDS GROUP** 

# DECODING DUO

Structured Literacy Routines to Accompany Dandelion Launchers Set 2 Books 12a-15b

**Created By:** Melissa Orkin Sarah Gannon Alexandria Osburn and The Crafting Minds Group

This lesson sequence uses Phonic Books Dandelion Launchers Set 2 (Books 12a-15b) ISBN 9781783693115 © 2009 Phonic Books Limited Distributed by DK Publishing, an imprint of: Penguin Random House LLC 1745 Broadway, 20<sup>th</sup> Floor, New York, NY 10019

Find out more about Phonic Books at www.phonicbooks.com







Designed by Cindy Aubert of Cosmic Egg Studios LLC

Copyright © 2023 Crafting Minds: Center for Reading and Achievement LLC All Rights Reserved www.craftingmindsgroup.com

No part of this book may be reproduced, translated, stored in a retrieval system, or transmitted, in any form or by any means, electronic, mechanical, photocopying, microfilming, recording, or otherwise without written permission from the Crafting Minds Group LLC.

#### Scope and Sequence of Dandelion Launchers Lessons

Lesson Number/Book	Phonics Concept and Letter Patterns	Trick Words	Vocabulary Word	Page
<b>Lesson 1:</b> Shep and Tosh 12a	Starter sound sh (digraph), shr Rime pattern -ish, osh	Review: said, was, to, the	fish	18
<b>Lesson 2:</b> Fresh Fish 12b	Starter sound sh Rime pattern esh, ash op	Review: the, says, to, is	dash	33
<b>Lesson 3:</b> This and That 13a	Starter th (digraph) Voiced and unvoiced Rime pattern eth, ith, at	Review: to, the, is, have	with	48
<b>Lesson 4:</b> <i>Will This Fit?</i> 13b	Starter th (digraph) Rime pattern oth, ink it	she Review: says, the, a	cloth	63
<b>Lesson 5:</b> <i>The Back Pack</i> 14a	Starter st Rime pattern-eck, ick, ack	Review: for, says, you, have	check	78
<b>Lesson 6:</b> <i>Which Shall I Pick</i> 14b	Starter wh Review-ick Rime pattern ock, old	put Review: he, of, the	pick	93
<b>Lesson 7:</b> <i>Ding Dong</i> 15a	Rime pattern-ong, ing am, an	Review: is, the, have, of	ring	108
Lesson 8: The Strong Wind 15b	Starter-str, qu Rime pattern-ang, ung	do Review: have, from, said	strong	123

#### Pathways to Progress Skill Groups

#### **Matching Skills Group to Instructional Need**

Pathway Name	Student Characteristics
Foundational Skills	Student(s) demonstrate below benchmark skills across most or all areas of early literacy screening or benchmark measures.The recommended instructional routines offer support across all aspects of word, sentence and passage reading and comprehension. Activities include single word, sentence, and passage reading.
Accuracy Skills	Student(s) demonstrate variable performance across early literacy screening or benchmark measures with notable weaknesses on measures of nonword decoding and/or phonics skills. The recommended instructional routines offer support in building foundational phonemic awareness, sound/symbol, decoding and spelling skills. Activities include single word, sentence and passage reading.
Fluency Skills	Student(s) demonstrate strengths in foundational phonemic awareness, letter/sound and decoding skills on early literacy screening or benchmark measures but indicate an ongoing need for fluency instruction. The recommended instructional routines offer support in building automaticity across all aspects of word knowledge including phonemic awareness, letter pattern recognition, sight word familiarity, single word and sentence reading, and passage reading fluency.
Vocabulary and Comprehension Skills	Student(s) demonstrate strengths in word reading accuracy and fluency but may not be performing at benchmark on measures of vocabulary knowledge, oral language and/or reading comprehension. The recommended instructional routines offer support in building vocabulary knowledge, prosody skills, and text comprehension at both the sentence and passage level.

#### Decodable Text: Will This Fit?, Book 13b Phonics Concept to Teach: Starter Sound th and rime patterns oth, ink, it

		ew (New Wo	
1. she	2. the	3. а	4. says
I. Phonemic	Awareness (	(Blending)	
. Phonics C arter Sound		e patterns of	h, ink, it
		•	
1. oth	2. ink	3. it	Concept in Gray
1.001	Z. IIIK	J. II	4. 01
/. Single Wor	d Reading		
1. cloth	2. thinks	3. fit	4. moth
. RAN Chart	(Single Wo	rd or Phrase	)
I. Sentence	Reading		
1. "Will this	fit?" Fred thir	nks.	
2. "This will	not fit," says	Mom.	

IX. Dictation					
Trick Word	1. she				
Sounds	1. oth	2. ink	3. it		
Words	1. think 2. cloth 3. this				
Sentence	<b>tence</b> 1. Mom will get that cloth.				

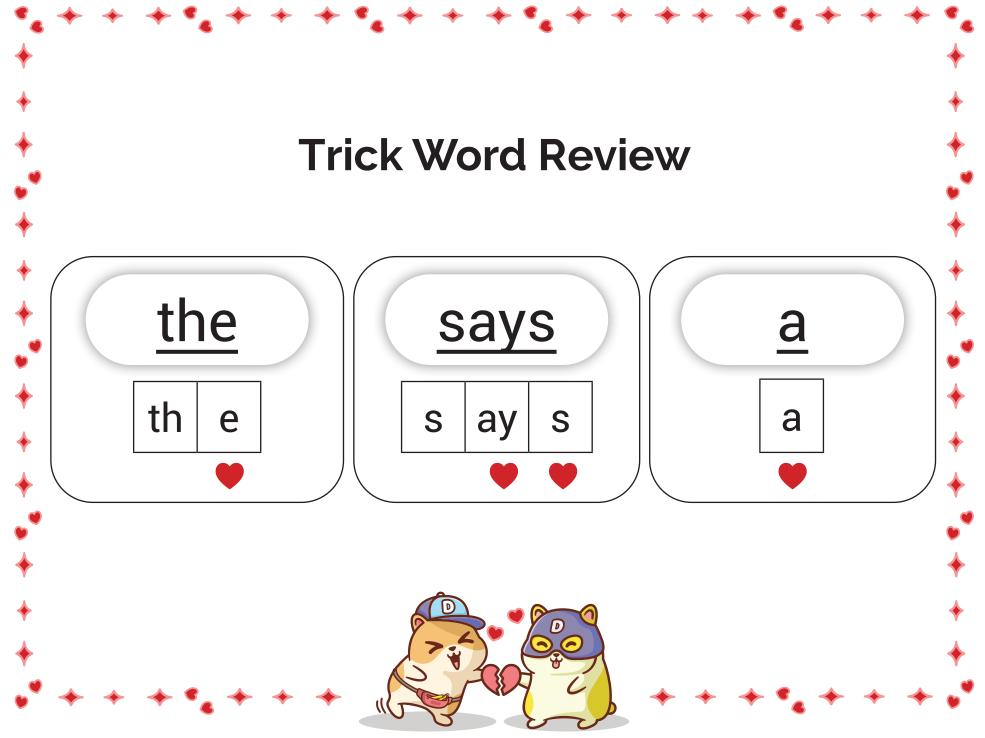
#### **K. Vocabulary Routine**



#### . What does mom use to make a costume for Fred? (Factual)

- 2. Why might Fred need a costume? (Background Knowledge)
- 3. What do we know about Mom? (Inference)
- 4. How do you think Fred feels in the end? (Inference)





## Sound Games - PA Round 1 (Teacher Slide)

If your district uses a phonemic awareness program, please insert those activities now. Otherwise, use the routine below. These oral activities should have a quick and lively pace.

**Teacher:** We are going to play a mystery word game, I am going to give you the sounds, and you will blend them together to figure out the word.

**Teacher:** Let's try one. Watch me hold up a finger for each sound. When I connect my fingers, you will blend the sounds to say the mystery word.

BLENDING				
Teacher models	/k/ /l/ /o/ /th/	cloth		
Teacher and student together	/b/ /r/ /o/ /th/	broth		
Students alone	/b/ /r/ /i/ /n/ /k/	brink		
Students alone	/th/ /i/ /n/ /k/	think		
Students alone	/s/ /p/ /i/ /t/	spit		
Students alone	/g/ /r/ /i/ /t/	grit		



# Phonics Concept (Teacher Slide)

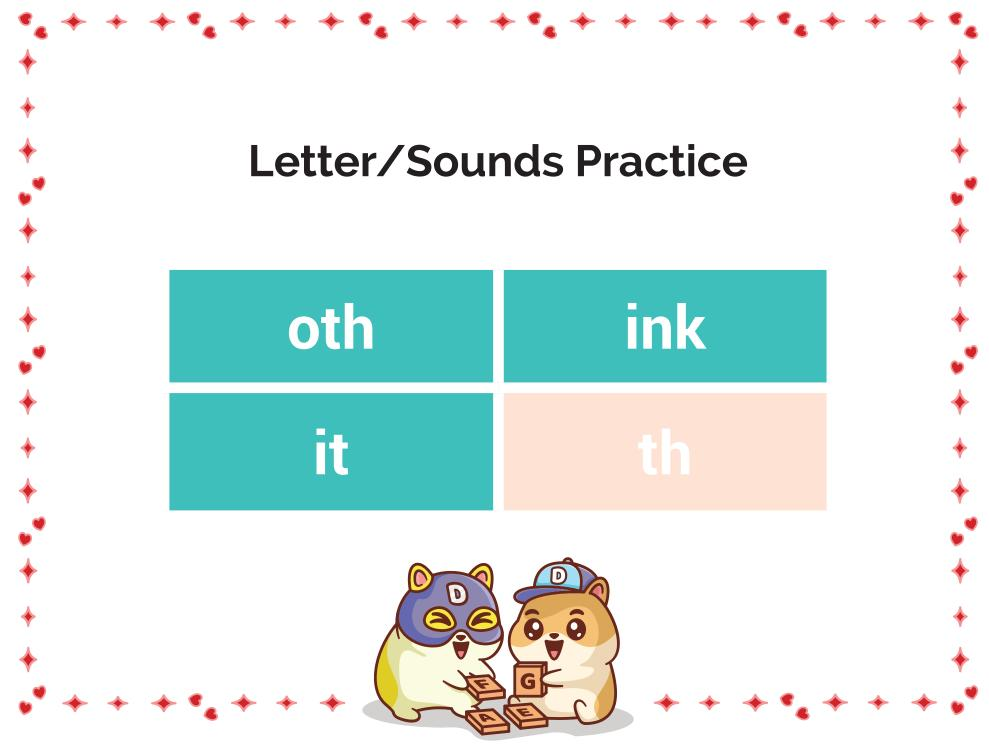
**Teacher**. Today we'll review the starter sound **th** and learn 3 new rime patterns **oth**, **ink**, **it**. A starter sound or sounds is what comes before the rime pattern.

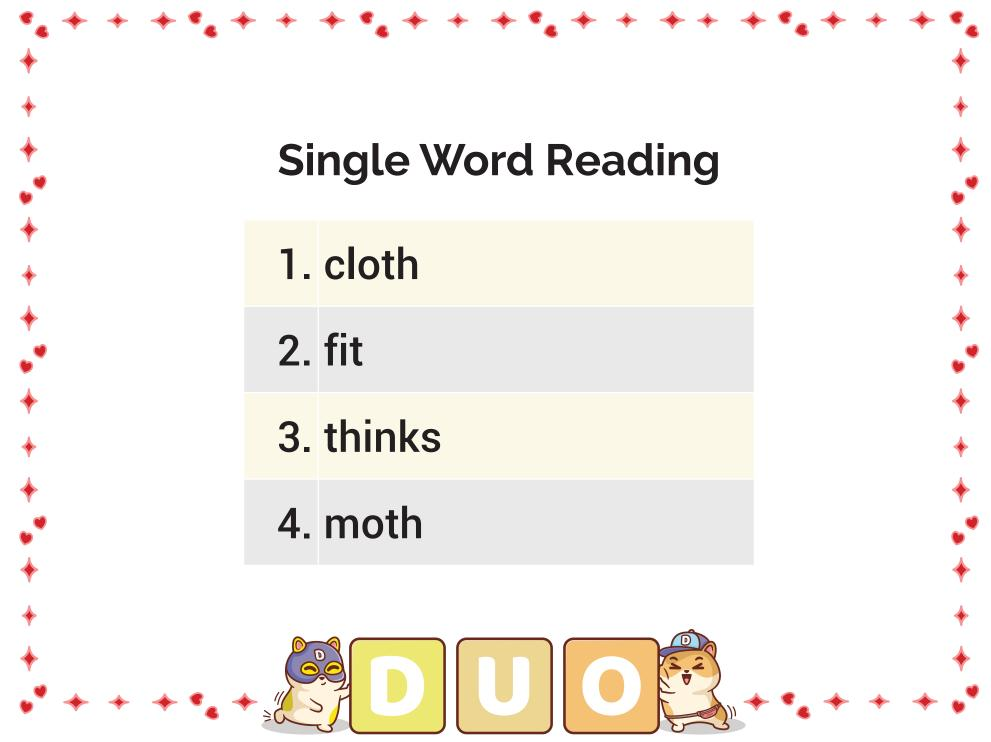
**Teacher.** Remember that the digraph **th** can have a voiced sound, as in the words **this/then**. (Write each word/underline the starter sound as each is said) or **th** can also have an unvoiced sound, as in the words **thin/thump**. (Write each word/underline the starter sound as each is said.) Have students read each word and notice the difference when they read each word.

**Teacher:** We also know a word's rime pattern includes the vowel and final sounds. (Write **oth**, **ink**, **it**). The rime pattern **oth** says /**oth**/ as in the words **moth**, **sloth**, **broth**. (Write/underline rime pattern as each word is said.) The rime pattern **ink** says /**ink**/ as in the words drink, blink, slink. (Write/underlines the rime pattern). The rime pattern **it** says /**it**/ as in the words **bit**, **flit**, **grit** (Write/underlines rime pattern.) **Teacher:** Let's practice our strategy for breaking up longer words. Scoop the rime pattern (find the vowel as a starting place), and underline the starter sound/blend. (Write the word **cloth** on the board.) Read the word by the rime pattern first, then add on the starter sound/blend. For example here is the word **cloth**. I will find the rime pattern **oth**, then add the starter sound **cl**, and read the word **cloth**. Let's try some more together.

	Teacher Models	Teacher and Students Together	Students Alone	Students Alone
1. Write target word on whiteboard	cloth	think	drink	grit
2. Underline rime pattern and read rime pattern	cl <u>oth</u>	th <u>ink</u>	dr <u>ink</u>	gr <u>it</u>
3. Say starter sound and read whole word.	cloth	think	drink	grit







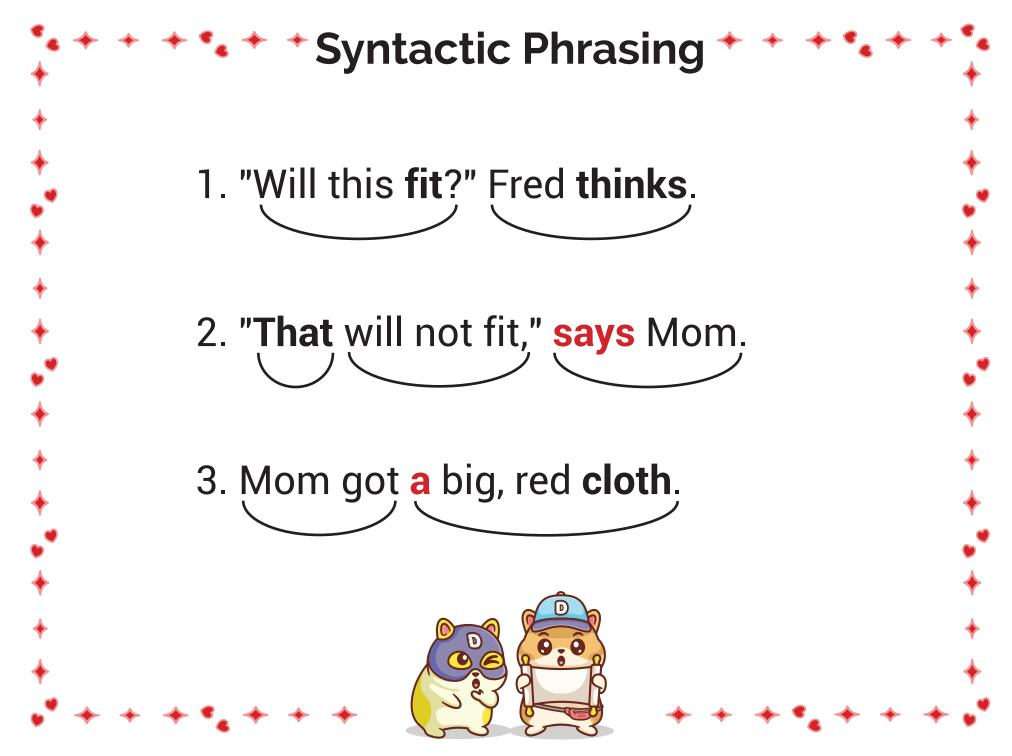
# **RAN Chart - Single Words**

cloth	thinks	fit	moth	
thinks	cloth		fit	
fit	moth	cloth	thinks	
thinks		fit	cloth	



### **RAN Chart - Phrases**

big, red cloth	will this fit?	Fred thinks
will this fit?	Fred thinks	
Fred thinks	big, red cloth	will this fit?
	Fred thinks	big, red cloth



## Sound Games - PA Round 2 (Teacher Slide)

If your district uses a phonemic awareness program, please insert those activities now. Otherwise, use the routine below. These oral activities should have a quick and lively pace.

**Teacher:** We are going to play another word game, this time I am going to give you the whole word, and you will break it up into its sounds.

**Teacher:** Let's try one. I say the word, you repeat the word. Then hold up a finger as you say each sound. Watch me demonstrate.

SEGMENTING				
Teacher models	cloth	/k/ /l/ /o/ /th/		
Teacher and student together	broth	/b/ /r/ /o/ /th/		
Students alone	brink	/b/ /r/ /i/ /n/ /k/		
Students alone	think	/th/ /i/ /n/ /k/		
Students alone	spit	/s/ /p/ /i/ /t/		
Students alone	grit	/g/ /r/ /i/ /t/		



### Dictation (Teacher Slide)

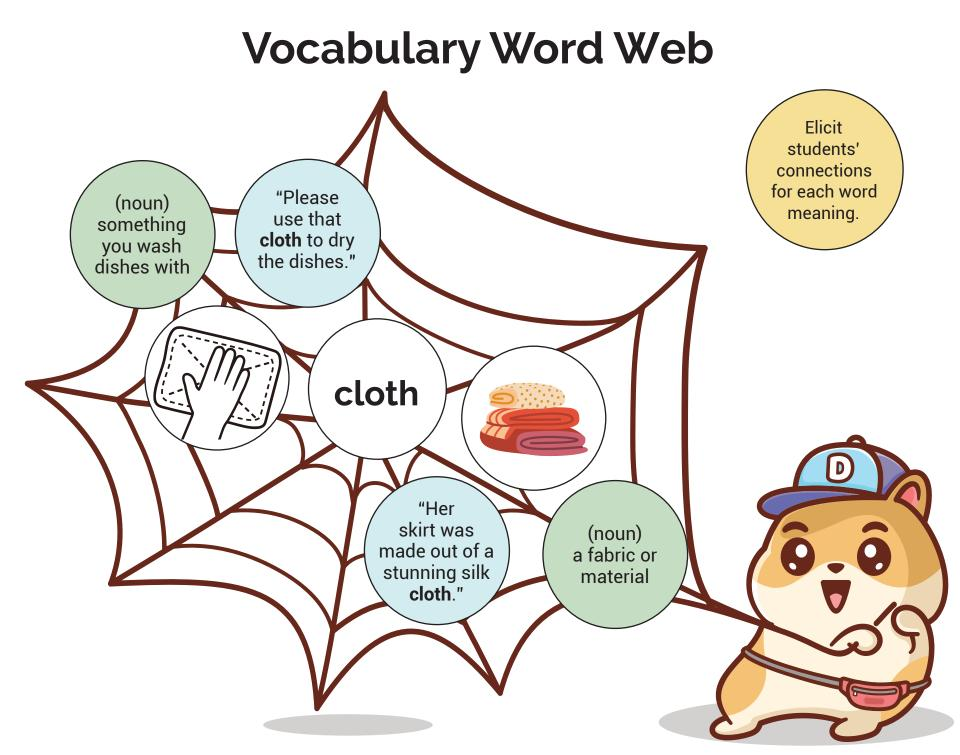
#### If you have an existing dictation routine connected to your Tier 1 program feel free to employ those strategies.

Teacher (Trick Word): Your trick word to spell is \_\_\_\_\_\_. (Have students repeat the word.) Use the heart word strategy by identifying the sounds, and matching up the letters. Which letter(s) did we need remember by heart because they were acting in a magical way? (Students respond.)
Teacher (Sounds): The sound is \_\_\_\_\_\_, what is the sound? (Students repeat.) What letter(s) makes that sound? (Students respond/write down.)
Teacher (Words): The word is \_\_\_\_\_\_\_. (Use the word in a sentence.) What is the word? (Students repeat.)
Tell me the starter sound in (word). What letters make that starter sound? Tell me the rime pattern in (word). What letters make the rime pattern? (Students respond after each prompt.)
Teacher (Sentence): The sentence is \_\_\_\_\_\_. I am going to throw you the sentence, hold your pencil in your writing hand and catch the sentence in your other hand. Let the sentence out of your hand one word at a time.

Hold up a finger for each word you say.

Trick Word	1. she			
Sounds	1. oth	2. ink	3. it	
Words	1. think	2. cloth	3. this	
Sentence	1. Mom will get that cloth.			





## Book Reading (Teacher Slide)

Purpose for Reading: Read the story to find out if Fred will find a costume that will fit.

QUESTIONS	ANSWERS
1. What does mom use to make a costume for Fred?	Mom uses a big, red cloth to make Fred's costume.
2. Why might Fred need a costume?	Answers might include: for a parade, party, or holiday
3. What do we know about mom?	Answers might include: mom is patient, mom is helpful etc.
4. How do you think Fred feels in the end?	Answers vary.



## Additional Concept/Pattern Practice

cloth	moth	blink	stink
groth	soth	glink	spink
spit	grit	then	think
glit	trit	thep	thonk



#### References

Adams, M. J. (1990). Beginning to read: Thinking and learning about print. Cambridge, MA: MIT Press.

Cárdenas-Hagan, E. (2020). Literacy Foundations for English Learners: A Comprehensive Guide to Evidence-Based Instruction. Brookes Publishing Company. PO Box 10624, Baltimore, MD 21285.

Hargreaves, I. S., & Pexman, P. M. (2014). Get rich quick: The signal-to-respond procedure reveals the time course of semantic richness effects during visual word recognition. Cognition, 131, 216-242.

Herron, J. & Gillis, M. B. (2020). Encoding as a route to phoneme awareness and phonics: A shift in literacy instruction. Perspectives on Language and Literacy.

Kilpatrick, D. A. (2015). Essentials of assessing, preventing, and overcoming reading difficulties. Hoboken, NJ: Wiley.

Mokhtari, K., & Thompson, H. B. (2006). How problems of reading fluency and comprehension are related to difficulties in syntactic awareness skills among fifth graders. Literacy Research and Instruction, 46(1), 73-94.

National Reading Panel. (2000). Teaching children to read: An evidence-based assessment of the scientific literature on reading and its implications for reading instruction. National Institute of Child Health and Human Development

Orkin, M., Vanacore, K., Rhinehart, L., Gotlieb, R., & Wolf, M (2022). The More You Know: How Teaching Multiple Aspects of Word Knowledge Builds Fluency Skills. The Reading League Journal, June 2022, 4-12.

Really Great Reading at www.reallygreatreading.com

Wolf, M., Barzillai, M., Gottwald, S., Miller, L., Spencer, K., Norton, E., & Morris, R. (2009). The RAVE-O Intervention: Connecting neuroscience to the classroom. Mind, Brain, and Education, 3(2), 84-93.

Wolf, M., & Katzir-Cohen, T. (2001). Reading fluency and its intervention. Scientific Studies of Reading, 5(3), 211-239.

Zipf, G. K. (1945). The meaning-frequency relationship of words. Journal of General Psychology, 33, 251-266.